

Driving Energy Efficiency

W. Allemon, Manager Energy Efficiency, Ford Land wallemon@ford.com U.S. Department of Commerce Forum on Energy Efficiency in Manufacturing Sept 21, 2009



The Case for Energy Efficiency



- Cost Savings
- Environmental Benefits
- Reduce Cost per Vehicle
- Offset Rate Increases
- Improve Reliability
- Support Sustainability Goals
- Community Outreach/Good Corporate Citizen






Ford North American Manufacturing Energy Data




- 33 Manufacturing Facilities
- Annual Energy Costs
 \$600M
- Investment
 \$220M (2000–2008)
- Efficiency Improvements
 2000-2008: 35% normalized



North American Manufacturing Energy Efficiency Improvements



- Process Tooling
 - Flexible Manufacturing Work Cells
 - Electric Tools
 - Painting Processes
- Operations
 - Compressed Work Schedules
 - Non-Production Shutdown Procedures
 - Compressed Air Leak Repair
- Infrastructure Upgrades
 - Lighting
 - Heating & Ventilating
 - Compressed Air Management



Reduced Booth Air Humidity Natural gas consumption reduced by lowering booth temperature and humidity setpoints

during winter at all applicable N.A. paint departments


Energy Efficiency

- Benefits:
 - Total Annual Energy Reduction
 - Natural Gas: 0.6M mcf (7%) \$5M savings

Paint Application Technologies

- No affect on paint quality
- Booth Air Handling
 - Recirculation and cascade strategies reduce the volume of air processed
 - Benefits: (AAI)
 - Annual Energy Reduction
 - Electricity 1.2MW (7%) \$0.6M savings
 - Natural Gas 40Kmcf (3%) \$0.3M savings
 - Strategy incorporated into Ford paint shop specifications.





Paint Application Technologies Energy Efficiency (cont'd)



- Three Wet Paint Booth
 - Energy savings through reduced paint booth footprint & consolidated processes
 - Benefits: (OHAP)
 - Annual Energy Reduction Potential
 - Electricity: 1.0MW (5%) \$0.3M savings
 - Natural Gas: 0.2M mcf (12%) \$1.4M savings

Fumes to Fuel

- Conversion of paint booth VOCs into electricity
- Benefits: (across N.A.)
 - Annual Energy Reduction Potential
 - Electricity: 3.4MW (5%) \$1.5M savings
 - Natural Gas: 1.0M mcf (16%) \$8M savings
 - Virtual elimination of NOx, SOx
 - 10-fold reduction in CO₂ emissions vs. traditional abatement
 - Net energy production
- Compatible with Three Wet strategy





Automated Air Compressor Controls Capital Project



- Scope:
 - Installed networked control system on existing compressors at plant powerhouses
 - 29 plants, 181 compressors

Benefits:

- Annual Electricity Reduction
 - 5MW (12%) \$1.7M savings
- Web-based real-time data acquisition and analysis
- Remote troubleshooting
- Extend equipment life
- Reduce maintenance costs
 - Oil consumption, filter replacement, labor



W. Allemon, Manager Energy Efficiency, Ford Land wallemon@ford.com 313-323-7910

8

AutoAlliance Energy Upgrade Performance Contract

- Scope:
 - Plant infrastructure and production equipment upgrades
 - Replacement of 12,000 light fixtures
 - Paint booth air management
 - Automated building and process equipment controls

Benefits:

- Annual Energy Reduction
 - Electricity: 2MW (10%) \$1M savings
 - Nat. Gas: 0.6M mcf (34%) \$4.5M savings
 - Water: 54kGal (20%) \$0.3M savings
- Enable improved vehicle quality
 - Improved lighting levels
 - 30% less paint booth air flow = reduced dirt contamination






Chicago Stamping Plant Performance Contract



- Lighting Fixture Replacement
 - Installing 6,000 fixtures with integral motion sensors
 - Estimated Annual Electricity Reduction
 - 1.2MW (11%) \$0.7M savings
- Powerhouse Automation & Controls
 - Installing modern controls on all powerhouse systems
 - Remote alarm and paging function will enable unmanned operation
 - Integrating existing systems
 - BigFoot H&V System
 - Air Compressor Controls



Ford Research & Innovation Center Energy Performance Contract




Scope

- Demand Controlled Ventilation
- Retrofitted 5,000 light fixtures
- Upgraded energy management system
- Lab exhaust fan, fume hood controls
 - Occupancy sensors
 - Static pressure monitoring
- Upgraded chiller controls
- Financials
 - Six year term
 - \$1.47M savings







Energy Metering & Monitoring System (Schneider Electric)



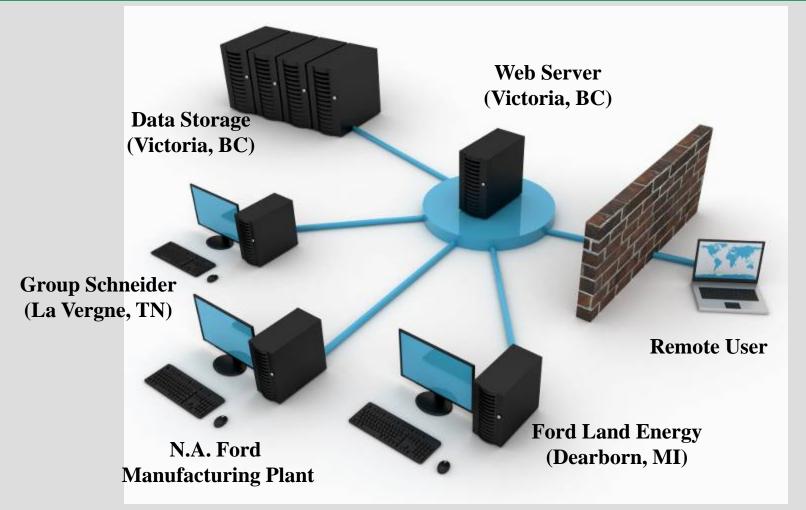
- 200+ Electricity and Natural Gas Meters
- 43 Sites
- Near Real-Time Monitoring
- Externally Hosted
- Power Quality Monitoring at 12 Sites





Energy Metering & Monitoring System Network Diagram

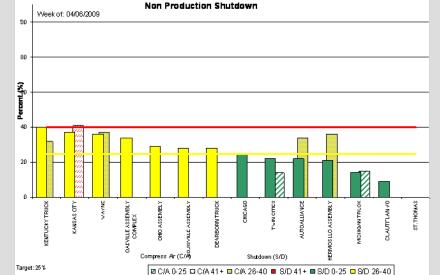




W. Allemon, Manager Energy Efficiency, Ford Land wallemon@ford.com 313-323-7910

Management Practices TVM Energy Program

- Five low-cost/no-cost actions to reduce consumption during non-production periods
 - Weekend Electrical Shutdown
 25% Goal
 - Compressed Air Consumption
 25% Goal
 - Compressed Air Pressure
 - 70psig Assembly, 55psig Stamping
 - General Building Exhaust Fans
 - Goal: Zero
 - Paint Booth Humidity
 - 70degF/50%Rh



- Consistent program since 2003 launch
- Weekly performance reports used by plants to manage non-production energy consumption
- Leverages automated data collection & use of tools



EPA EnergyStar Program

- U.S. Government funded program to improve air quality through superior energy efficiency
- Supports all sectors of energy use and generation
- Benefits:
 - Industry focused best practices sharing and benchmarking
 - Monthly Partner Webcasts
 - Motor Vehicle Manufacturing Focus Group
 - Benchmarking Tools (EPI)
- Energy Star Partner Award





EPA Energy Star Program Key Elements

- Data Management & Reporting
 - Identify KPIs
 - Generate progress reports
 - Management reviews
 - Projects & Actions
 - Capital Projects
 - Performance Contracting
 - Initiatives, Programs
 - Low Cost, No Cost Best Practices
 - **Communication & Awareness**
 - Share progress with whole plant
 - Educate plant employees
 - Community Outreach









State Programs Michigan Energy Optimization Program

- Michigan Clean, Renewable and Efficient Energy Act of 2008
 - Renewable Portfolio Standard
 - Energy Optimization Program
 - Administered by MPSC and Service Providers
 - DTE Energy "Your Energy Savings" Program
 - Efficiency Rebates
 - Prescriptive Incentives
 - Lighting, Motors, Heating & Cooling Equipment, etc
 - Custom Incentives
 - Application Process
 - Performance Contracting





What's Next? New Products, New Facilities



Electric? Hybrid? PHEV? Super Efficient ICE? Hydrogen Fuel Cell?

Vehicle Electrification

- Changes to Plant Layout
- New Tooling
- Modularity
- New Vehicle Finishes & Application Technologies
- Renewable Energy with Stationary Battery Storage









Thank You!